Measurement of Nuclear Transparency for the $A(e, e'\pi^+)$ Reaction

B. Clasie,¹ X. Qian,² J. Arrington,³ R. Asaturyan,⁴ F. Benmokhtar,⁵ W. Boeglin,⁶ P. Bosted,⁷ A. Bruell,⁷ M. E. Christy,⁸ E. Chudakov,⁷ W. Cosyn,⁹ M. M. Dalton,¹⁰ A. Daniel,¹¹ D. Day,¹² D. Dutta,^{13,2} L. El Fassi,³ R. Ent,⁷ H. C. Fenker,⁷ J. Ferrer,¹⁴ N. Fomin,¹² H. Gao,^{1,2} K. Garrow,¹⁵ D. Gaskell,⁷ C. Gray,¹⁰ T. Horn,^{5,7} G. M. Huber,¹⁶ M. K. Jones,⁷ N. Kalantarians,¹¹ C. E. Keppel,^{7,8} K. Kramer,² A. Larson,¹⁷ Y. Li,¹¹ Y. Liang,¹⁸ A. F. Lung,⁷ S. Malace,⁸ P. Markowitz,⁶ A. Matsumura,¹⁹ D. G. Meekins,⁷ T. Mertens,²⁰ G. A. Miller,¹⁷ T. Miyoshi,¹¹ H. Mkrtchyan,⁴ R. Monson,²¹ T. Navasardyan,⁴ G. Niculescu,¹⁴ I. Niculescu,¹⁴ Y. Okayasu,¹⁹ A. K. Opper,¹⁸ C. Perdrisat,²² V. Punjabi,²³ A. W. Rauf,²⁴ V. M. Rodriquez,¹¹ D. Rohe,²⁰ J. Ryckebusch,⁹ J. Seely,¹ E. Segbefia,⁸ G. R. Smith,⁷ M. Strikman,²⁵ M. Sumihama,¹⁹ V. Tadevosyan,⁴ L. Tang,^{7,8} V. Tvaskis,^{7,8} A. Villano,²⁶ W. F. Vulcan,⁷ F. R. Wesselmann,²³ S. A. Wood,⁷ L. Yuan,⁸ and X. C. Zheng³ ¹Laboratory for Nuclear Science, Massachusetts Institute of Technology, Cambridge, Massachusetts, USA ²Triangle Universities Nuclear Laboratory, Duke University, Durham, North Carolina, USA ³Argonne National Laboratory, Argonne, Illinois, USA ⁴Yerevan Physics Institute, Yerevan, Armenia ⁵University of Maryland, College Park, Maryland, USA ⁶Florida International University, Miami, Florida, USA ⁷Thomas Jefferson National Laboratory, Newport News, Virginia, USA ⁸Hampton University, Hampton, Virginia, USA ⁹Ghent University, Ghent, Belgium ¹⁰University of the Witwatersrand, Johannesburg, South Africa ¹¹University of Houston, Houston, Texas, USA ¹²University of Virginia, Charlottesville, Virginia, USA ¹³Mississippi State University, Mississippi State, Mississippi, USA ¹⁴James Madison University, Harrisonburg, Virginia, USA ¹⁵TRIUMF, Vancouver, British Columbia, Canada ¹⁶University of Regina, Regina, Saskatchewan, Canada ¹⁷University of Washington, Seattle, Washington, USA ¹⁸Ohio University, Athens, Ohio, USA ¹⁹Tohoku University, Sendai, Japan ²⁰Basel University, Basel, Switzerland ²¹Central Michigan University, Mount Pleasant, Michigan, USA ²²College of William and Mary, Williamsburg, Virginia, USA ²³Norfolk State University, Norfolk, Virginia, USA ²⁴University of Manitoba, Winnipeg, Manitoba, Canada ²⁵Pennsylvania State University, University Park, Pennsylvania, USA ²⁶Rensselaer Polytechnic Institute, Troy, New York, USA (Received 10 July 2007; revised manuscript received 23 September 2007; published 14 December 2007)

We have measured the nuclear transparency of the $A(e, e'\pi^+)$ process in ²H, ¹²C, ²⁷Al, ⁶³Cu, and ¹⁹⁷Au targets. These measurements were performed at the Jefferson Laboratory over a four momentum transfer squared range $Q^2 = 1.1$ to 4.7 (GeV/c)². The nuclear transparency was extracted as the super-ratio of (σ_A/σ_H) from data to a model of pion-electroproduction from nuclei without π -N final-state interactions. The Q^2 and atomic number dependence of the nuclear transparency both show deviations from traditional nuclear physics expectations and are consistent with calculations that include the quantum chromodynamical phenomenon of color transparency.

DOI: 10.1103/PhysRevLett.99.242502

PACS numbers: 25.30.Rw, 24.85.+p

In the context of perturbative Quantum Chromo Dynamics (QCD), Brodsky and Mueller [1] predicted that at sufficiently high momentum transfers, the quark-gluon wave packets of hadrons can be produced as a "color neutral" object of a reduced transverse size. If this compact size is maintained for some distance in traversing the nuclear medium, it would pass undisturbed through the nuclear medium. This is the so-called phenomenon of color transparency (CT). Nuclear transparency, defined as the ratio of the cross section per nucleon for a process on a bound nucleon in the nucleus to that from a free nucleon, is the observable used to search for CT. A clear signature for the onset of CT would involve a rise in the nuclear transparency as a function of Q^2 . Later works

[2] have indicated that this phenomenon also occurs in a wide variety of models which feature nonperturbative reaction mechanisms.

More recently, CT has been discussed in the context of a QCD-factorization theorem derived for meson electroproduction [3], which states that the meson production amplitude can be expressed in terms of a hard scattering process, a distribution amplitude for the final-state meson, and a parametrization of the nonperturbative physics inside the nucleon known as Generalized Parton Distributions (GPDs) [4]. Factorization is expected to be valid for $Q^2 \ge$ 10 $(\text{GeV}/c)^2$; however, under certain conditions, it may also be applicable at lower Q^2 [5]. It has been suggested that the onset of CT is a necessary (but not sufficient) condition for factorization to occur [6]. The underlying assumption is that in exclusive "quasielastic" production, the hadron is produced at small interguark distances. Thus, the unambiguous observation of the onset of CT is critical as a precondition to the validity of factorization in meson production and because it would open a new window to study the strong interaction in nuclei.

A number of searches for CT have been carried out in experiments using the A(p, 2p), A(e, e'p) reactions, coherent and incoherent meson production from nuclei, and pion-photoproduction reactions [7-12]. At high energies, the di-jet experiment at Fermi Lab [10] and ρ^0 production at DESY [11] are consistent with CT, and it is necessary to include CT to understand shadowing in nuclear deep inelastic scattering [13]. However, the predicted onset of CT at intermediate energies, typical of experiments at JLab and BNL, has not yet been unambiguously observed. The most recent experiment at JLab to look for CT in qqq hadrons using the A(e, e'p) reaction [9] does not show any increase of the nuclear transparency up to $Q^2 =$ 8.1 $(\text{GeV}/c)^2$ and rules out several models predicting an early, rapid onset of CT. One should expect an earlier onset of CT for meson production than for proton scattering [14], as it is much more probable to produce a small transverse size in a $q\bar{q}$ system than in a qqq system. Moreover, the evolution distances are easily longer than the nuclear radius [2], even at moderate Q^2 , which increases the chances for the small transverse size object to pass undisturbed through the nucleus. These arguments seem to be supported by a recent pion-photoproduction experiment at JLab [12].

We report the first measurement of the nucleon number, A, and Q^2 dependence of nuclear transparency for the $A(e, e'\pi^+)$ process. The measurement was performed on ²H, ¹²C, ²⁷Al, ⁶³Cu, and ¹⁹⁷Au nuclei, over a Q^2 range of 1.1 to 4.7 (GeV/c)². Measurement of both the A and Q^2 dependence of the nuclear transparency is crucial to distinguish between CT-like effects and other reaction-mechanism based energy dependence of the transparency. In this measurement, the coherence length for pion production (distance over which the virtual photon fluctuates

into a $q\bar{q}$ pair) was smaller than the nucleon radius and was essentially constant, ranging from 0.2–0.5 fm over the kinematic range of the experiment.

The experiment was performed in Hall-C at JLab over the summer and fall of 2004. A continuous wave electron beam with energies between 4 and 5.8 GeV and currents between 10 and 80 μ A was incident on solid foil targets of ¹²C, ²⁷Al, ⁶³Cu, and ¹⁹⁷Au, and 4 cm long liquid hydrogen and deuterium targets. The ²⁷Al target was used to mimic the cell walls of the liquid target and enabled the events from the walls to be subtracted from the hydrogen and deuterium data. The scattered electrons and the electroproduced pions (π^+) were detected in coincidence using the Short Orbit Spectrometer (SOS) and the High Momentum Spectrometer (HMS), respectively. The kinematic settings of the measurements are shown in Table I. The center of mass energy of the hadron system, W, for all these settings was above 2.14 GeV in order to avoid the resonance region. In addition to the kinematics shown in Table I, data were collected using the hydrogen target over a range of $\pm 5^{\circ}$ around the momentum transfer direction, $\theta_q = \theta_{\pi}$, for each Q^2 setting (except when limited by the hardware constraint $\theta_{HMS} > 10.6^{\circ}$). These data helped develop a model of the elementary pion-electroproduction cross section covering a greater range in θ_q . For two Q^2 settings (2.15 and 3.91 (GeV/c)²), data were also collected at a larger electron scattering angle, in order to perform a Rosenbluth separation as a check of the reaction mechanism. The results of the Rosenbluth separation will be presented in a forthcoming article.

The SOS gas Cerenkov counter was used to select the scattered electrons with an efficiency of better than 99.2%. The pions were selected using the HMS aerogel [15] and gas Cerenkov counters, with better than 98.8% and 99.1% efficiency, respectively. The HMS aerogel Cerenkov counter was used to select pions only for HMS central momenta <3.2 (GeV/c) because they were below the pion threshold in the HMS gas Čerenkov counter. At higher momentum settings, the HMS gas Cerenkov counter alone was sufficient for selecting pions. The spectrometer acceptance was determined with a relative uncertainty of 1% between targets using a Monte Carlo simulation of the experimental apparatus, as described below. For each run, the $e - \pi^+$ coincidence events were corrected for random coincidences. The charge weighted coincidence yield was also corrected for blocked coincidences (<0.7%), loss of synchronization between detectors (<1.0%), trigger inefficiency (<0.5%), electronic dead time (<1.0%), computer dead time (<25%, known to much better than 1%), tracking inefficiency (<4.0%), and particle absorption in the spectrometer material (5.0% known to better than 0.5%). Events from multiple-pion production were rejected with a cut on the missing-mass spectrum for each target. Using a simulation of the

$Q^2 (\text{GeV}/c)^2$	$-t (\mathrm{GeV}/c)^2$	E_e GeV	$\theta_{e'}^{\rm SOS}$ deg	$E_{e'}$ GeV	$\theta_{\pi} \deg$	$\theta_{\rm HMS}~{\rm deg}$	$p_{\pi} \text{ GeV}/c$
1.10	0.050	4.021	27.76	1.190	10.58	10.61	2.793
2.15	0.158	5.012	28.85	1.730	13.44	13.44	3.187
3.00	0.289	5.012	37.77	1.430	12.74	12.74	3.418
3.91	0.413	5.767	40.38	1.423	11.53	11.53	4.077
4.69	0.527	5.767	52.67	1.034	9.09	10.63	4.412

TABLE I. The central kinematics of the experiment.

multiple-pion background, it was estimated that the contamination from such events was <0.4%.

The standard Hall-C Monte Carlo simulation code SIMC was used to simulate the experimental apparatus [16]. The $p(e, e'\pi^+)n$ cross section needed in the model was iterated until there was good agreement between the simulation and the experimental data. The iteration was performed separately for each of the kinematic settings in Table I. A parametrization of the $p(e, e'\pi^+)n$ cross section from previous data [17] was used as the starting model.

The Fermi motion of the nucleons in A > 1 targets was simulated by folding the elementary cross section with a spectral function for the target. For each target, an appropriate Independent Particle Shell Model (IPSM) spectral function was used [18]. The simulation includes several corrections such as pion decay within the spectrometer, external and internal bremsstrahlung radiation, and pions punching through the collimators at the spectrometer entrance. It also included corrections due to various reaction mechanism of the $A(e, e'\pi^+)$ process such as the Coulomb distortion of the incoming and scattered electrons, the bound proton in the target nuclei being off-shell, and Pauli exclusion of the recoiling neutron.

The phase space for multiple-pion production within the spectrometer acceptance was simulated assuming a quasifree single pion production and a uniform phase space distribution of the additional pions. The simulated multipion strength was normalized to the tail of the experimental

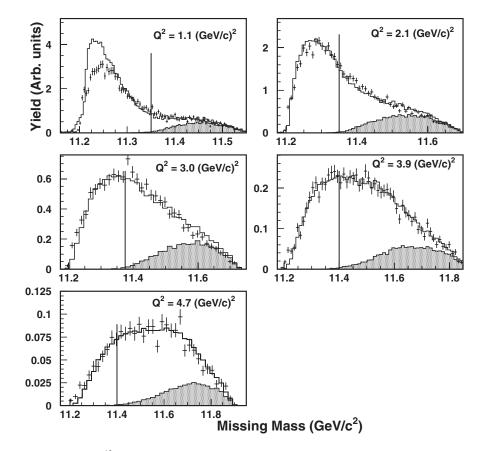


FIG. 1. The missing-mass spectra for ${}^{12}C(e, e'\pi)$; the crosses are data, the solid line is the simulation which is normalized to the data. The shaded region shows the simulated multipion background. The vertical line indicates the position of the multipion cut as defined in the text.

missing-mass spectra. The multiple-pion simulation was used to determine the location of the cut on the experimental missing-mass spectrum such that the contamination from multiple-pion events was less than 0.4%. This allowed the missing-mass cut to be placed $\sim 10-50 \text{ MeV}/c^2$ above the actual kinematic threshold for two-pion production. The simulation was able to reproduce the shapes of the measured W, Q^2 , and |t| distributions versus the missing mass reasonably well for all targets and Q^2 settings. Representative missing-mass spectra for ${}^{12}C(e, e'\pi)$ are shown together with the Plane Wave Impulse Approximation (PWIA) simulation in Fig. 1 for all Q^2 settings. The agreement between the missingmass spectra obtained from data and simulation improves with increasing Q^2 . The discrepancy seen at $Q^2 =$ 1.1 $(\text{GeV}/c)^2$ can be attributed to the reaction mechanisms missing from the simulations such as final-state interactions between the knocked-out neutron and the residual nucleons (nN-FSI) and short range correlations.

In order to extract the nuclear transparency from the experimental yields, the cross section for the bound proton must be corrected for the effects of Fermi motion, Pauli blocking, the off-shell properties of the proton, and the acceptances of the spectrometers. In order to account for these effects, the nuclear transparency was formed using the experimental charge normalized yield, \bar{Y} , divided by the charge normalized Monte Carlo equivalent yield, \bar{Y}_{MC} . For a given target, with nucleon number, A, the nuclear transparency was defined as

$$T = (\bar{Y}/\bar{Y}_{\rm MC})_A / (\bar{Y}/\bar{Y}_{\rm MC})_{\rm H},\tag{1}$$

where the denominator is the ratio of the yields from the ¹H target. As the Monte Carlo simulation does not include final-state interactions between the pion and the residual nucleons, the nuclear transparency is a measure of these final-state interactions, and the reduction of these interactions is a signature of CT.

Traditional nuclear physics calculations based on the Glauber multiple scattering mechanism [19] are expected to be energy-independent (because the π -nucleon cross section is constant for the energies in this experiment). To investigate the energy dependence, the extracted nuclear transparency is shown as a function of Q^2 in Fig. 2. The point-to-point (Q^2 dependent) systematic uncertainty is 2.4-3.2%, dominated by uncertainty in the spectral function (1%) and the iteration procedure (1%). There is an additional normalization systematic uncertainty of 1.1% (not shown in the figure) with pion absorption correction (0.5%), and target thickness (1%) being the main sources. The Q^2 dependent model uncertainty is 7.6%, 5.7%, 3.5%, 3.8%, and 3.8% for $Q^2 = 1.1$, 2.1, 3.0, 3.9, and 4.7 $(\text{GeV}/c)^2$, respectively. This uncertainty was determined from the change in O^2 dependence of the transparency when using two different spectral functions and two different Fermi distributions in the simulation, and the

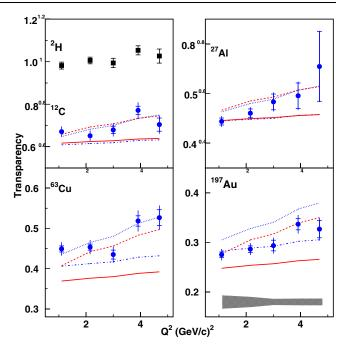


FIG. 2 (color online). Nuclear transparency, T, vs Q^2 for ²H and ¹²C (left, top panel), ²⁷Al (right, top), ⁶³Cu (left, bottom), and ¹⁹⁷Au (right, bottom). The inner error bars are the statistical uncertainties, and the outer error bars are the statistical and point-to-point systematic uncertainties added in quadrature. The dark band in the bottom right panel is the Q^2 dependent model uncertainty, and is the same for all nuclei. The solid and dashed lines are Glauber and Glauber plus CT calculations, respectively [20]. Similarly, the dot-dash and dotted lines are Glauber and Glauber plus CT calculations, respectively [21]. These calculations also include the effect of short range correlations (SRC).

 Q^2 dependent uncertainty from reactions mechanisms not included in the simulation (estimated by quantifying the difference in shape of the missing-mass spectra from data and simulation) added in quadrature. The Q^2 dependent model uncertainty is shown as a dark band in the bottom right panel of Fig. 2. There is an additional 7.0% normalization type model uncertainty, independent of Q^2 , not shown in the figure. The observed Q^2 dependence of the transparency deviates from the calculations without CT of Larson et al. and Cosyn et al. [20,21], and are in better agreement with the CT calculations of the same authors. Larson et al. use a semiclassical Glauber multiple scattering approximation, while Cosyn et al. use a relativistic version of Glauber multiple scattering theory. Both groups incorporate CT using the quantum diffusion model of Ref. [22] with the same parameters $\tau = 1 \text{ fm}/c$ and $M_h^2 =$ 0.7 GeV^2 .

In addition to the Q^2 dependence, the dependence of the nuclear transparency on A is important in the search of CT effects and is examined by fitting the transparency as a function of A at fixed Q^2 to the form $T = A^{\alpha-1}$. The parameter α is found to be ~0.76 in fits to the pion-nucleus

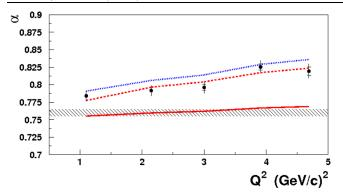


FIG. 3 (color online). The parameter α (from $T = A^{\alpha-1}$) is shown vs Q^2 . The inner error bars are the statistical uncertainty, and the outer error bars are the quadrature sum of statistical and systematic and model uncertainties. The hatched band is the value of α extracted from pion-nucleus scattering data [23]. The solid, dashed, and dotted lines are α obtained from fitting the A dependence of the theoretical calculations, Glauber, Glauber + CT [20], and Glauber + SRC + CT [21], respectively.

scattering cross sections [23], and it is expected to be energy independent. An energy dependence of the parameter α (which quantifies the A dependence of nuclear transparency) is a signal for CT-like effects. Our results shown in Fig. 3 indicate that the energy dependence of the parameter α deviates significantly from the conventional nuclear physics expectation. The systematic uncertainties shown include contributions from the fitting error and the model uncertainties. Our results are in reasonable agreement with α extracted from the calculations (with CT) of Larson *et al.* [20] but are systematically lower than the calculations (with CT and short range correlations) of Cosyn *et al.* [21].

These results seem to confirm the predicted early onset of CT in mesons compared to baryons. Our results, together with the previous meson transparency measurements [11,12], suggest a gradual transition to meson production with small interquark separation and the onset of reaction mechanisms necessary for QCD-factorization at Q^2 values of a few $(\text{GeV}/c)^2$. These results also put severe constraints on early models of CT which predict a dramatic transition with a thresholdlike behavior.

In summary, we have measured the nuclear transparency of pions from $Q^2 = 1.1$ to 4.7 (GeV/c)² over a wide range of A (2–197). Both the energy dependence and the A dependence of the transparency show deviations from the traditional nuclear physics expectations and are in agreement with CT calculations [20,21]. It is important to extend these measurements to $Q^2 \sim 10$ (GeV/c)², where the largest CT effects are predicted, in order to establish the onset of CT effect on a firm footing.

We acknowledge the outstanding support of JLab Hall-C technical staff and Accelerator Division in accomplishing this experiment. This work was supported in part by the U. S. Department of Energy, the U. S. National Science

Foundation, and the Natural Science and Engineering Research Council of Canada. This work was supported by DOE Contract No. DE-AC05-84ER40150 under which the Southeastern Universities Research Association (SURA) operates the Thomas Jefferson National Accelerator Facility.

- A. H. Mueller, in Proceedings of the Seventeenth Recontre de Moriond Conference on Elementary Particle Physics, Les Arcs, France, 1982, edited by J. Tran Thanh Van (Editions Frontieres, Gif-sur-Yvette, France, 1982); S. J. Brodsky, in Proceedings of the Thirteenth International Symposium on Multiparticle Dynamics, Volendam, The Netherlands, 1982, edited by W. Kittel et al. (World Scientific, Singapore, 1983).
- [2] L.L. Frankfurt, G.A. Miller, and M.I. Strikman, Comments Nucl. Part. Phys. **21**, 1 (1992).
- [3] S. J. Brodsky, L. L. Frankfurt, J. F. Gunion, A. H. Mueller, and M. I. Strikman, Phys. Rev. D 50, 3134 (1994);
 J. Collins, L. L. Frankfurt, and M. I. Strikman, Phys. Rev. D 56, 2982 (1997).
- [4] X. Ji, Phys. Rev. Lett. 78, 610 (1997); Phys. Rev. D 55, 7114 (1997); A. V. Radyushkin, Phys. Lett. B 380, 417 (1996); Phys. Rev. D 56, 5524 (1997).
- [5] L. L. Frankfurt, P. V. Pobylitsa, M. V. Polyakov, and M. I. Strikman, Phys. Rev. D 60, 014010 (1999).
- [6] M. I. Strikman, Nucl. Phys. A 663&664, 64c (2000).
- [7] A.S. Carroll *et al.*, Phys. Rev. Lett. **61**, 1698 (1988);
 I. Mardor *et al.*, Phys. Rev. Lett. **81**, 5085 (1998);
 A. Leksanov *et al.*, Phys. Rev. Lett. **87**, 212301 (2001).
- [8] N.C.R. Makins *et al.*, Phys. Rev. Lett. **72**, 1986 (1994);
 T.G. O'Neill *et al.*, Phys. Lett. B **351**, 87 (1995).
- [9] K. Garrow et al., Phys. Rev. C 66, 044613 (2002).
- [10] E. M. Aitala et al., Phys. Rev. Lett. 86, 4773 (2001).
- [11] A. Airapetian et al., Phys. Rev. Lett. 90, 052501 (2003).
- [12] D. Dutta et al., Phys. Rev. C 68, 021001 (2003).
- [13] L. L. Frankfurt, G. A. Miller, and M. Strikman, Annu. Rev. Nucl. Part. Sci. 44, 501 (1994).
- [14] B. Blattel, G. Baym, L.L. Frankfurt, and M. Strikman, Phys. Rev. Lett. **70**, 896 (1993).
- [15] R. Asaturyan *et al.*, Nucl. Instrum. Methods Phys. Res., Sect. A **548**, 364 (2005).
- [16] B. Clasie, Ph.D. thesis, Massachusetts Institute of Technology, 2006.
- [17] T. Horn, Ph.D. thesis, University of Maryland 2006;
 T. Horn *et al.*, Phys. Rev. Lett. **97**, 192001 (2006).
- [18] D. Dutta et al., Phys. Rev. C 68, 064603 (2003).
- [19] R.J. Glauber, *Lectures in Theoretical Physics*, edited by W.E. Brittin *et al.* (Interscience Publications, New York, 1959), Vol. I, p. 315.
- [20] A. Larson, G. A. Miller, and M. I. Strikman, Phys. Rev. C 74, 018201 (2006); A. Larson (private communication).
- [21] W. Cosyn, M. C. Martinez, J. Ryckebusch, and B. Van Overmeire, Phys. Rev. C 74, 062201(R) (2006); W. Cosyn and J. Ryckebusch (private communication).
- [22] G. R. Farrar, H. Liu, L. L. Frankfurt, and M. I. Strikman, Phys. Rev. Lett. 61, 686 (1988).
- [23] A.S. Carroll et al., Phys. Lett. B 80, 319 (1979).